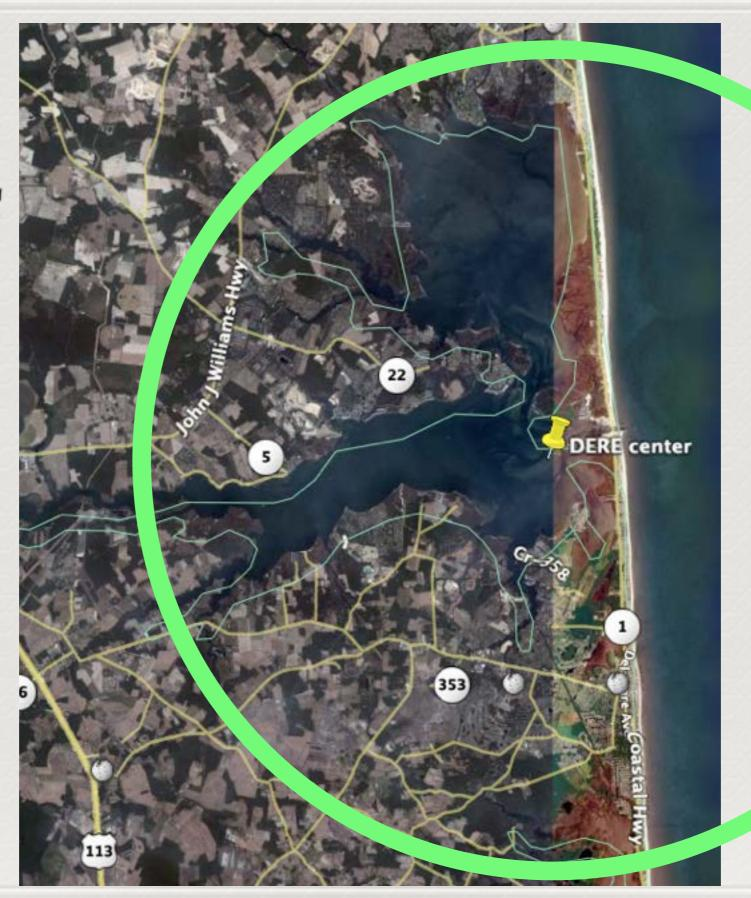
121th Audubon Christmas Bird Count

DERE

Rehoboth, January 2, 2021 5:30 am until 5:30 pm

DERE COUNT CIRCLE



Rehoboth CBC

Historical Data - founded 1938

- * 3 participants in 1938, 1940, and 1941
- * 1942 5 participants
- * 1953 beginning of continuous count

Total species in history of count:

23I



Rehoboth CBC #121

- 7 Areas
- 23 Participants
- 124 Species
- 30,034 Total birds



Conditions

- 40F 57F
- No precipitation
- Calm to light westwind
- all water was open





AREA A

INDIAN RIVER INLET

Area A participants

Bruce Peterjohn

Ed Sigda
Chris Bennett
Ant Gonzon



Area A Exclusives

Ross's Goose

Northern Pintail (8)

Greater Scaup (2)

Common Eider (31)

White-winged Scoter (3)

Long-tailed Duck (89)

Common Golden Eye (3)

Black-crowned Night Heron (4)

Red-shouldered Hawk

Purple Sandpiper (3)

Wilson's Snipe

Eastern Phoebe (2)

Gray Catbird

Orange-crowned Warbler

Red Cross-bill (3)



Area A High Counts

Am. Black Duck (102)

Surf Scoter (69)

Hooded Merganser (43)

Red-throated Loon (122)

Common Loon (25)

N. Gannet (194)

D C Cormorant (11)

Clapper Rail (5)

Sanderling (64)

Bonaparte's Gull (88)

Great Blacked-back Gull (47)

Forster's Tern (104)

Rock Pigeon (130)

Carolina Chickadee (24)

Red-breasted NH (8)

Winter Wren (3)

N. Mockingbird (13)

Cedar Waxwing (50)

Yellow-Rumped Warbler (137)

Fox Sparrow (6)

Dark-eyed Junco (51)

Boat-tailed Grackle (200)

Area A Misses & CW

Misses:

- o Mourning Dove
- o Blue Jay
- o Nelson's Sparrow
- o Saltmarsh Sparrow
- o Seaside Sparrow

Count Week birds:

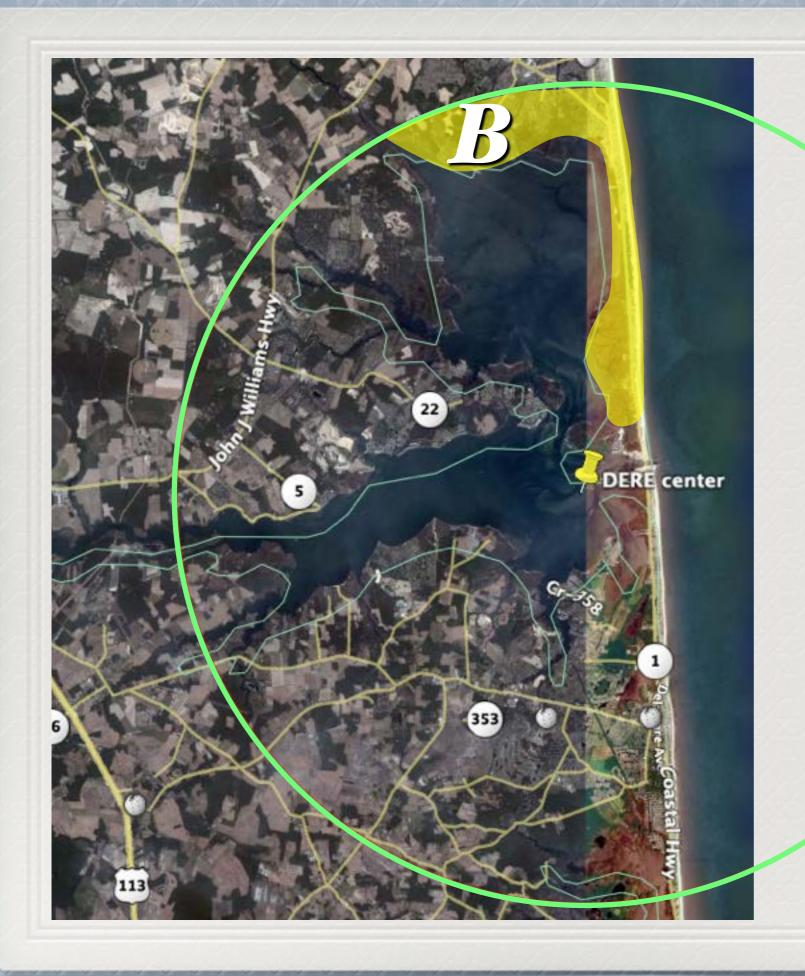
Great Cormorant

Dovekie

Tri-colored Heron

Am. Oystercatcher





AREA B

DEWEY BEACH NORTH EAST REHOBOTH BAY

Area B - participants

- Jim White
- Amy White
- Kathy
 - Chambliss
- Keith Williams




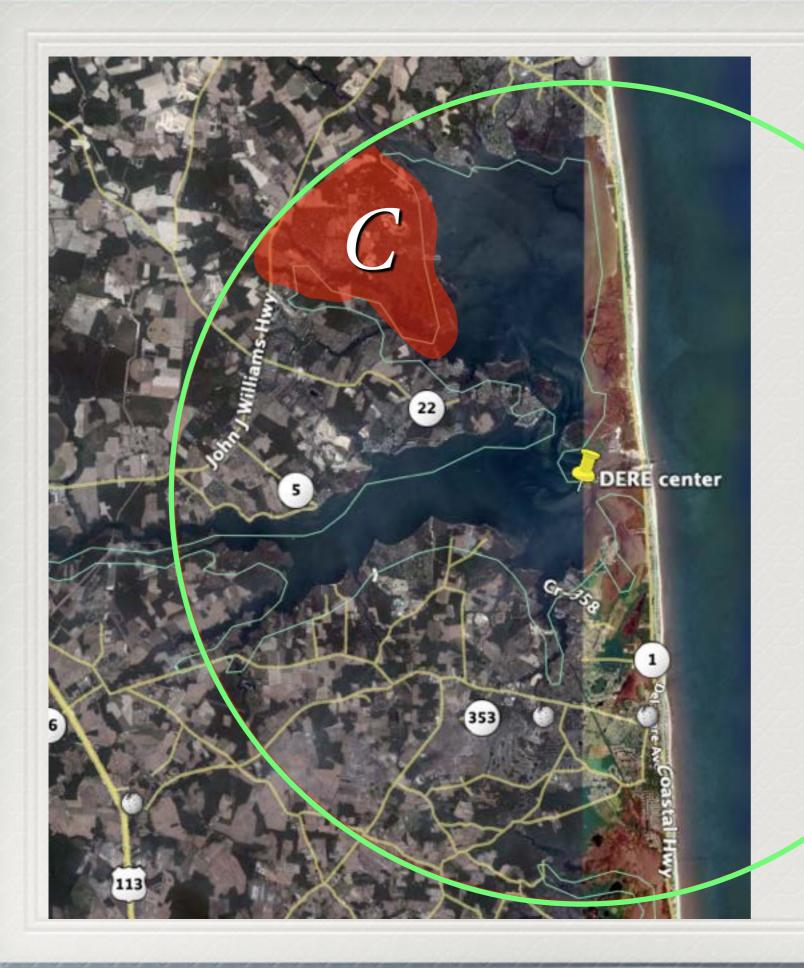
Highlights

2 Exclusives:

Green-wing Teal Pine Warbler

High Counts
Canvasback (240)
House Sparrow
(20)





AREA C

ANGOLA NECK

Area C - Participants

- Michael Smith,Alissa Kegelman ,Rob and Carol Blye,Rob Shroeder
- One FeederWatcher: Carol andGreg Stephens



Area C High Counts

Mallard (172)

Ring-necked Duck (17)

Bufflehead (537)

Horned Grebe (52)

Dunlin (574)

Herring Gull (250)

Belted Kingfisher (8)

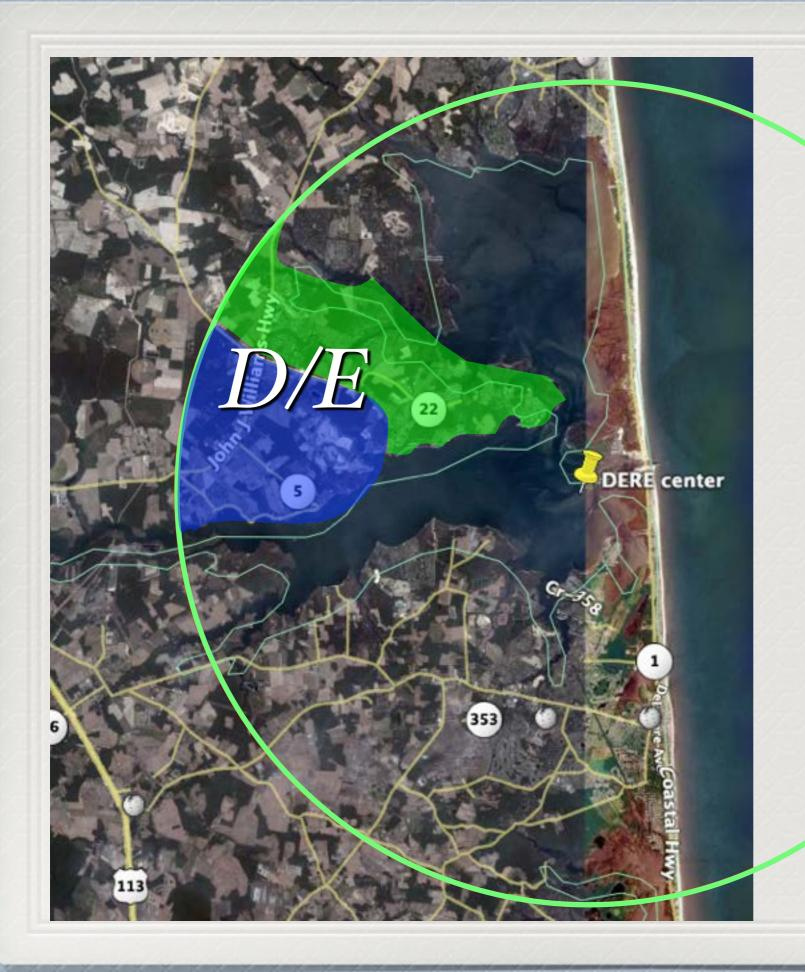
Red-bellied Woodpecker (9)

Exclusives:

Wood Duck (5)

Eared Grebe *

Seaside Sparrow




AREA D/E

LONG NECK/ OAK ORCHARD

Area D/E

Sally O'Byrne John Skibiki

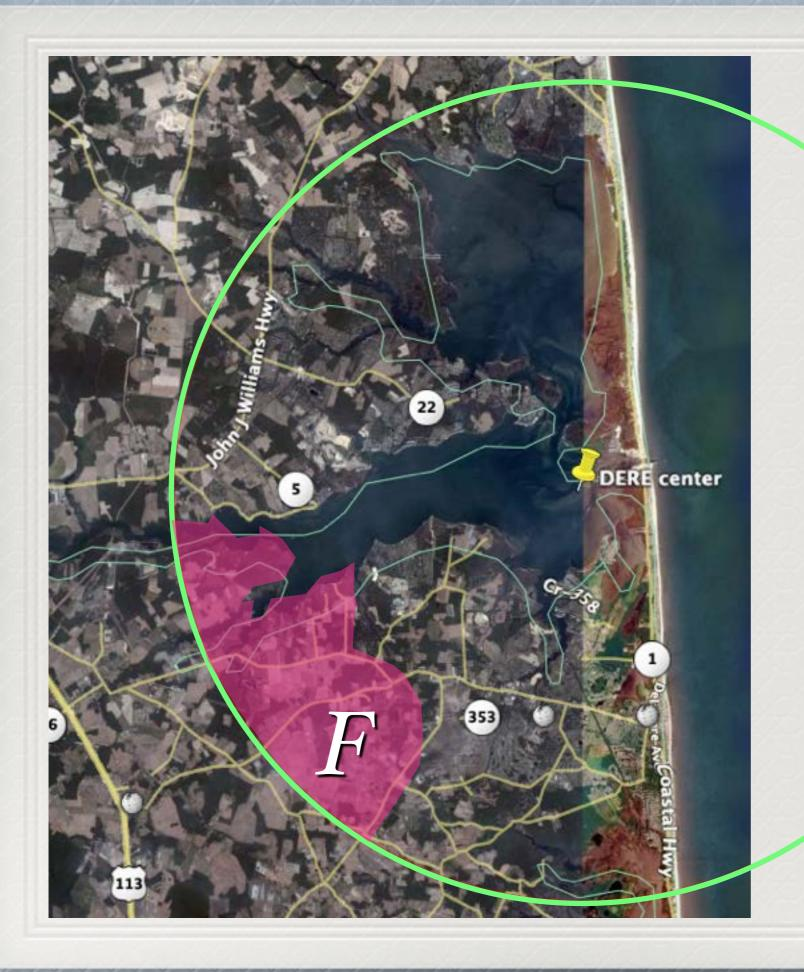


Area D/E Highlights

High counts:

Snow Goose (3500)
Canada Goose (1500)
Black-bellied Plover (15)
Ring-billed Gull (120)
Brown Creeper (4)
European Starling (111)





AREA F

SOUTH WEST INDIAN RIVER BAY

Area F - Highlights

John Janowski

1 Exclusive:Meadowlark (15)

I High count:Turkey Vulture(82)





AREA G

HOLT'S
LANDING &
OCEAN VIEW

Area G - Highlights

- Russ KovachJeff Kietzmann
 - High Counts:

Wild Turkey (4)

Black Vulture (27)

Killdeer (114)

Rock Pigeon (42)

E. Screech Owl (3)

N. Flicker (21)

Br-headed NH (14)

E. Bluebird (23)

RW Blackbird (178)

BH Cowbird (23)

Pine Siskin (4)

Sparrow Highs:

Chipping (34)

Field (15)

White-throated (180)

Savannah (41)

Song (46)

Swamp (42)

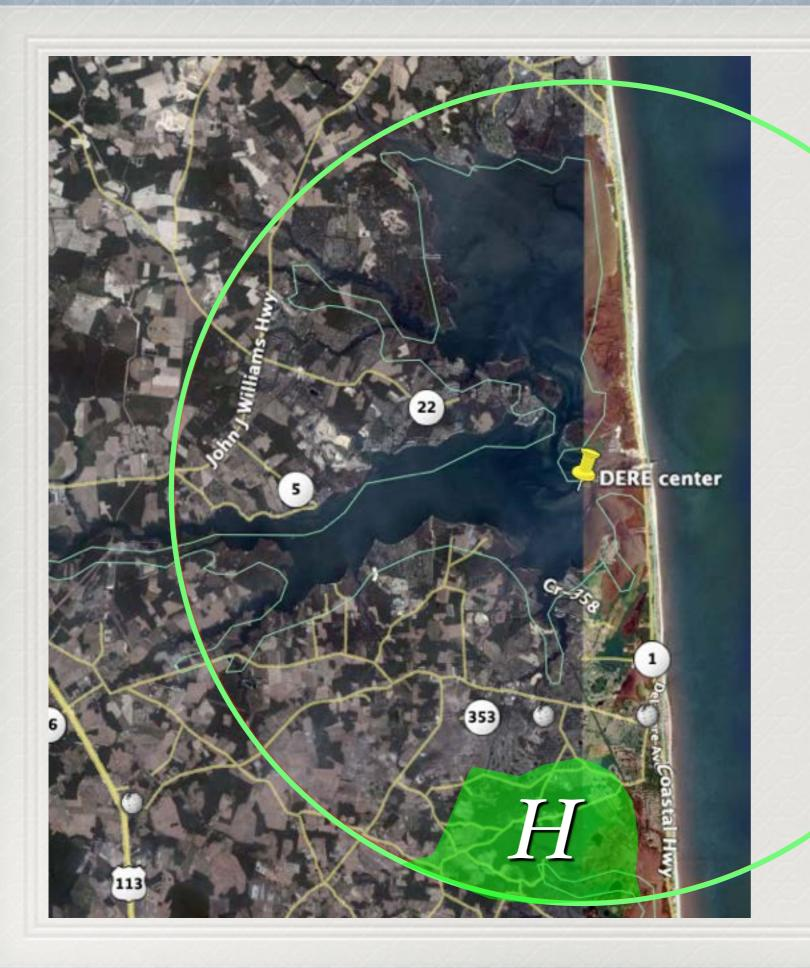


Area G - Exclusives

Horned Lark (12) Purple Finch (6)







AREA H

ASSAWOMAN

Area H - Highlights

* Jeff and Liz Gordon

Exclusives:

Mute Swan (8)
Gadwall (250)
Snowy Egret
Virginia Rail
House Wren
Palm Warbler
White-crowned
Sparrow



High Counts:

Tundra Swan (10)

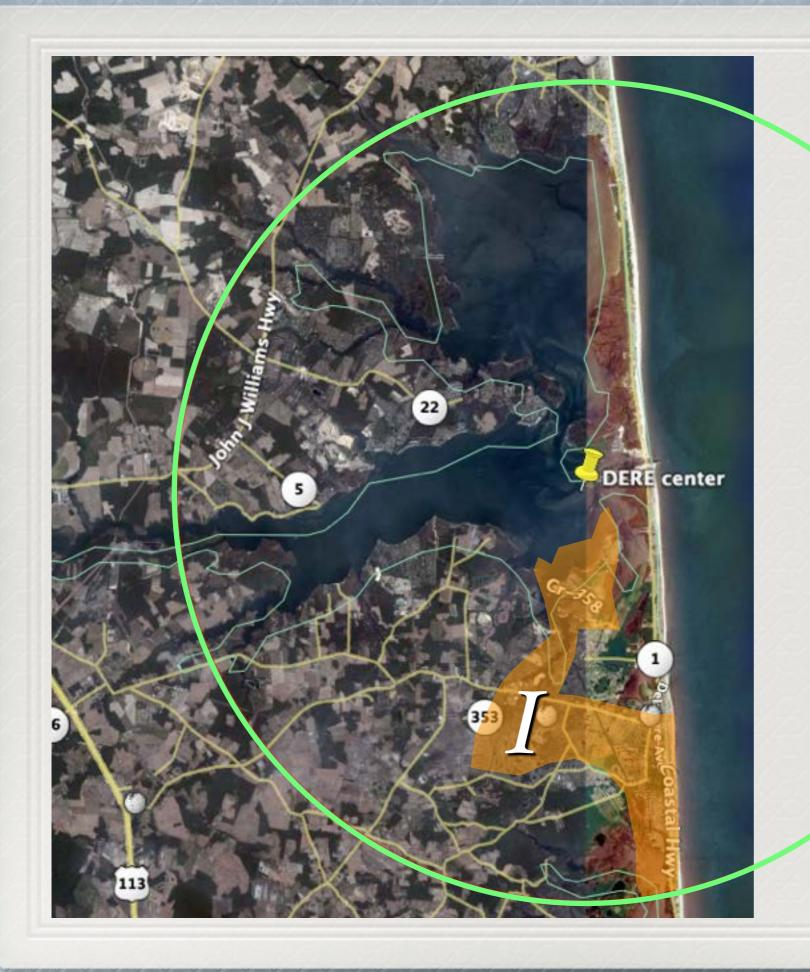
Am. Wigeon (150)

Lesser Scaup (11)

Pied-billed Grebe (17)

American Coot (4)

American Robin (90)



AREA I

BETHANY &
CEDAR NECK

Area I - Highlights

Glen LovelaceDavid Fees

High Count: Golden-crowned Kinglet (9) Ruby-crowned Kinglet (3)



Decade High

Common Eider (31)
Pied-billed Grebe (34)
Eared Grebe (1)
Clapper Rail (11)





Decade Low

Bufflehead (1391)

Ruddy Turnstone (3)

Ring-billed Gull (351)

Herring Gull (562)

Brown-headed NH (29)

American Robin (385)

Eur. Starling (315)

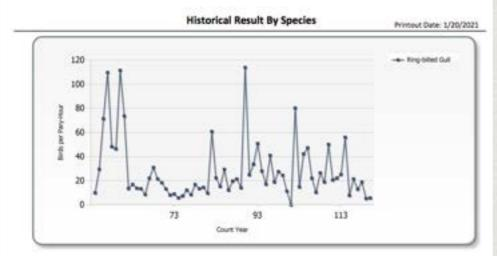
N. Cardinal (81)

RW Blackbird (475)

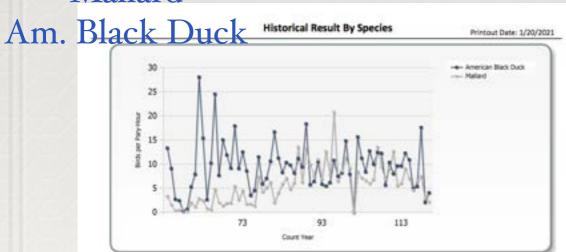
Mallards and Black Duck have been low for last 3 years.

CBC decade info can be deceiving

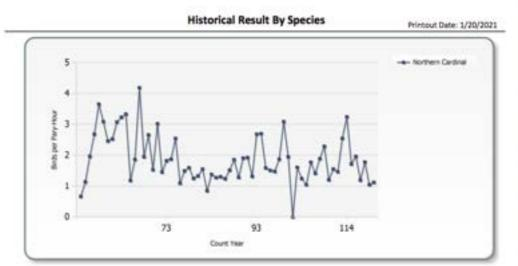
Ring-billed Gull



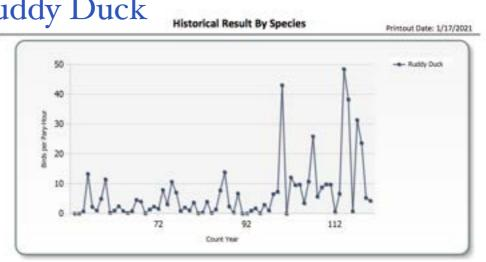
Mallard



N. Cardinal

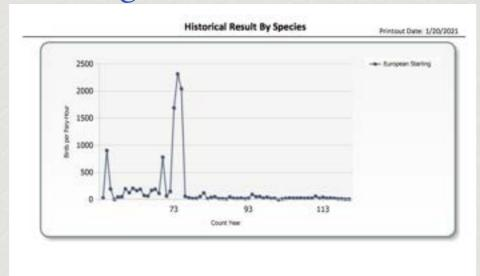




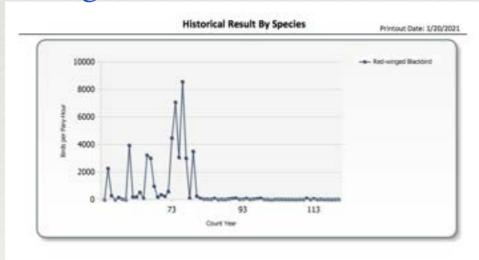


CBC long term trends

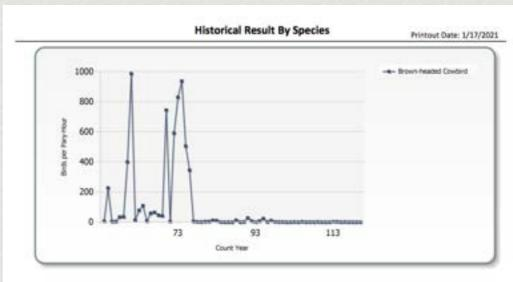
Eu. Starling



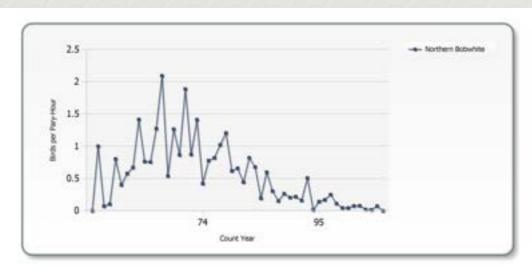
Red-winged Blackbird



Br. Headed Cowbird




N. Bobwhite



Misses

Great Horned Owl





Shoveler - third year as a miss

© Paul Lewis

The time to protect a species is while it is still common.

Rosalie Edge



Total Numbers

Count Year	Birds Counted	Species Counted
2019	26,098	134
2018	51,636	130
2017	35,166	132
2016	77,823	127
2015	57,631	120
2014	45,012	138
2013	48,296	135
2012	56,824	132
2011	35,214	132
2010	53,666	120

Thanks to all who participated!